# **IMS Capital**

## **Future Focused Cautious portfolio**

## **Quarterly update - February 2025**

#### **Portfolio Manager**



James Kempster Manager since November 2021

#### Portfolio objective

Selecting funds that place an emphasis on ethical investment criteria whilst providing a long term capital return in excess of the UT Mixed Investment 20%-60% Shares Retail sector.

#### Investment approach

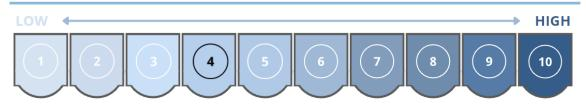
Funds are selected by applying a filter to identify those that meet our strict ethical criteria. The objective is achieved by using a balanced investment approach, gaining exposure to a number of different asset types including shares and bonds, with a focus on blue chip, higher rated instruments. The performance of all the funds in the portfolio is constantly monitored and formally reviewed on a quarterly basis by our investment committee.

#### Portfolio manager's commentary

The quarter was defined by shifting interest rate expectations and geopolitical developments. The Federal Reserve paused its rate cuts, while the European Central Bank continued easing, with the Bank of England expected to follow, supporting bond markets. Equity markets experienced volatility following Donald Trump's re-election while US tech giants faced pressure after China's Al advancements, highlighting risks linked to market concentration. In contrast, European indices outperformed, supported by strong corporate results and growing investor confidence across a broader range of sectors.

At this review we increased the weighting towards US equities with a view to correcting a minor underweight. The portfolio makes use of different Global equity funds than is the case in the other models because of its mandate and this has resulted in a lower allocation to America. The change was funded by a reduction in the global equity allocation. Full details of the changes being recommended can be found on our website.

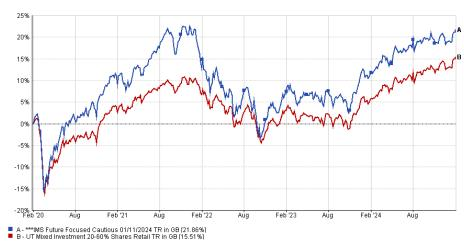
#### Indicative risk rating



#### Xplan risk level

Moderately Cautious

#### 5 year performance versus benchmark



## Top 10 Holdings

Rathbone - Ethical Bond	9%
Liontrust - SF Corporate Bond	8%
Royal London - Short Duration Credit	8%
Schroder - Global Sustainable Value Equity	7%
EdenTree - R&S Sterling Bond	7%
Royal London - Short Term Fixed Income	7%
abrdn - Ethical Corporate Bond	6%
Aegon - Ethical Corporate Bond	6%
Janus Henderson - Global Sustainable Equity	6%
Royal London - Sustainable Leaders	6%



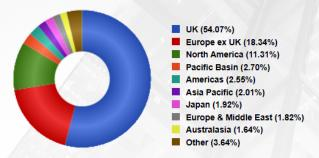
# IMS Capital Future Focused Cautious portfolio

## **Quarterly update - February 2025**

#### **Asset allocation**



#### Regional breakdown



#### **Important notes**

This fund launched on 01.11.2021 and the above simulated past performance describes the returns which investors may have experienced based on a simulated assessment of the underlying holdings and therefore returns which could have been experienced over the given 5 year period.

All data are to 31.01.2025. Any fund performance data include explicit (OCF) and implicit (ongoing) fund manager charges but do not include platform, adviser or investment management fees. Full details will be outlined in your product provider illustration. For further information please contact your financial adviser.

Past performance is not a guide to future performance. The value of investments and any income from them may fall as well as rise; you may get back less than the amount invested. Higher volatility investments are subject to sudden and large falls in value and could result in a loss equal to the sum invested. Certain investments (e.g. property) are not readily realisable and investors may experience difficulty in realising the investment or in obtaining reliable information on the value or associated risks. Changes in rates of exchange may have an adverse effect on the value, price or income of investments denominated in currencies other than Sterling.

This document has been prepared and published by IMS Capital, a trading style of Argentis Wealth Management Ltd, Active Financial Partners Ltd and Argentis Financial Planning Ltd which are authorised and regulated by the Financial Conduct Authority.

The information and opinions contained herein are based upon sources believed by IMS Capital to be reliable, but which may not have been independently verified and no guarantees, representations or warranties are made as to its accuracy, completeness or suitability for any purpose. Any opinion or estimate expressed in this publication is IMS Capital's current opinion as of the date of this publication and is subject to change without notice. Any references to the impact of taxation are made in the context of current legislation and may not be valid should levels and /or bases of taxation change. This document is not intended as an offer or solicitation for the purchase or sale of any investment or any other action. No personal recommendation is being made to you; the securities referred to may not be suitable for you and this material should not be relied upon in substitution for the exercise of independent judgment or seeking independent advice. IMS Capital will not be liable for any direct or indirect damages, including lost profits, arising in any way from the information contained in this material. This material is for the use of intended recipients only and is not directed at you if IMS Capital is prohibited or restricted by any legislation or regulation in any jurisdiction from making it available to you. This document is being supplied to you solely for your information and may not be re-produced, re-distributed or passed to any other person or published in whole or in part for any purpose. The material in this document is not intended for distribution or use outside of the United Kingdom.

Key Investor Information Disclosure Documents (KIIDs) or Key Information Documents (KIDs) for the underlying funds can be found on our website: www.imscapital.co.uk/kiid.

#### **Key facts**

Ongoing charge	e figure	1.03%
ISA qualificatio	n	Yes
Twelve month	historical yield	2.99%
Volatility*	4.78 (Benchm	ark 3.84)

\*Volatility measures how much an investment deviates from its average over a period.

The ongoing charge figure above represents the average OCF across the range of available platforms and does not include adviser or platform fees. Full details of all charges will be outlined in your product provider illustration. For further information please contact your financial adviser.

Please note that any performance figures quoted are based on the underlying assets held during the dates specified and therefore they will not necessarily match the returns which are experienced by end investors. The performance comparator shown overleaf is provided to give context to performance but it is not a target, nor is the portfolio bound or influenced by it.

Alternative asset selections to those shown are occasionally necessary. As such, this factsheet should be used in conjunction with the relevant Fund Change documents.

All assets are held via the platform selected. All transactions will be made within a reasonable time from receipt and IMS is not responsible for any delays where there are unforeseen issues with third party providers.

5 Lancer House Hussar Court, Westside View Waterlooville, Hampshire PO7 7SE

> Tel: +44 2392 239800 Fax:+44 2392 263432

Email: info@imscapital.co.uk